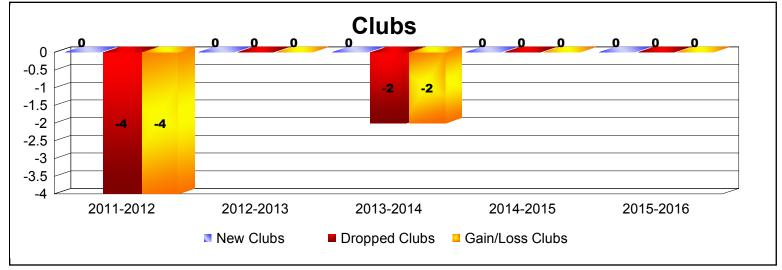
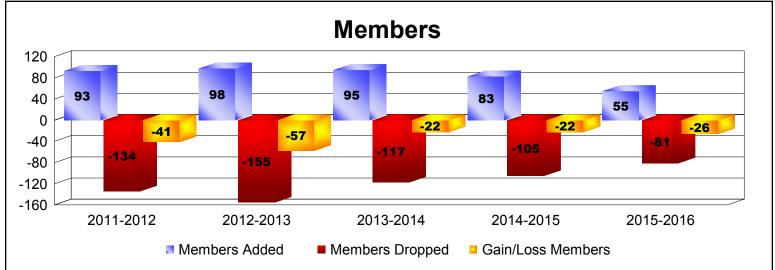
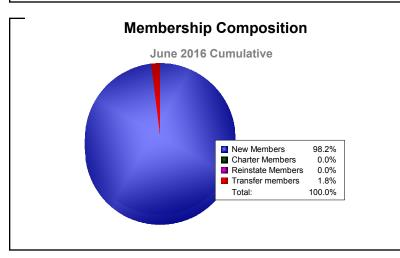
District 3 L

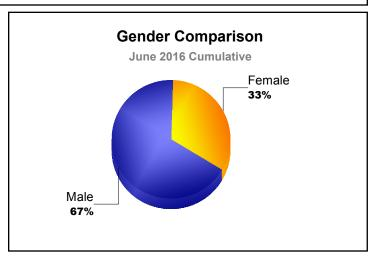
As of June 2016 Cumulative

Year	New Clubs	Dropped Clubs	Gain/ Loss Clubs	New Members	Charter Members	Reinstate Members	Transfer Members	Total Member Added	Total Members Dropped	Gain/ Loss Members
2011-2012	0	-4	-4	88	0	3	2	93	-134	-41
2012-2013	0	0	0	85	2	5	6	98	-155	-57
2013-2014	0	-2	-2	82	0	4	9	95	-117	-22
2014-2015	0	0	0	77	0	4	2	83	-105	-22
2015-2016	0	0	0	54	0	0	1	55	-81	-26
Average	0	-1	-1	77	0	3	4	85	-118	-34









MBR0065 Page 1 of 1 9/15/2016 10:45:45AM